# A Decision-Support Tool for Food Safety Technology Investments

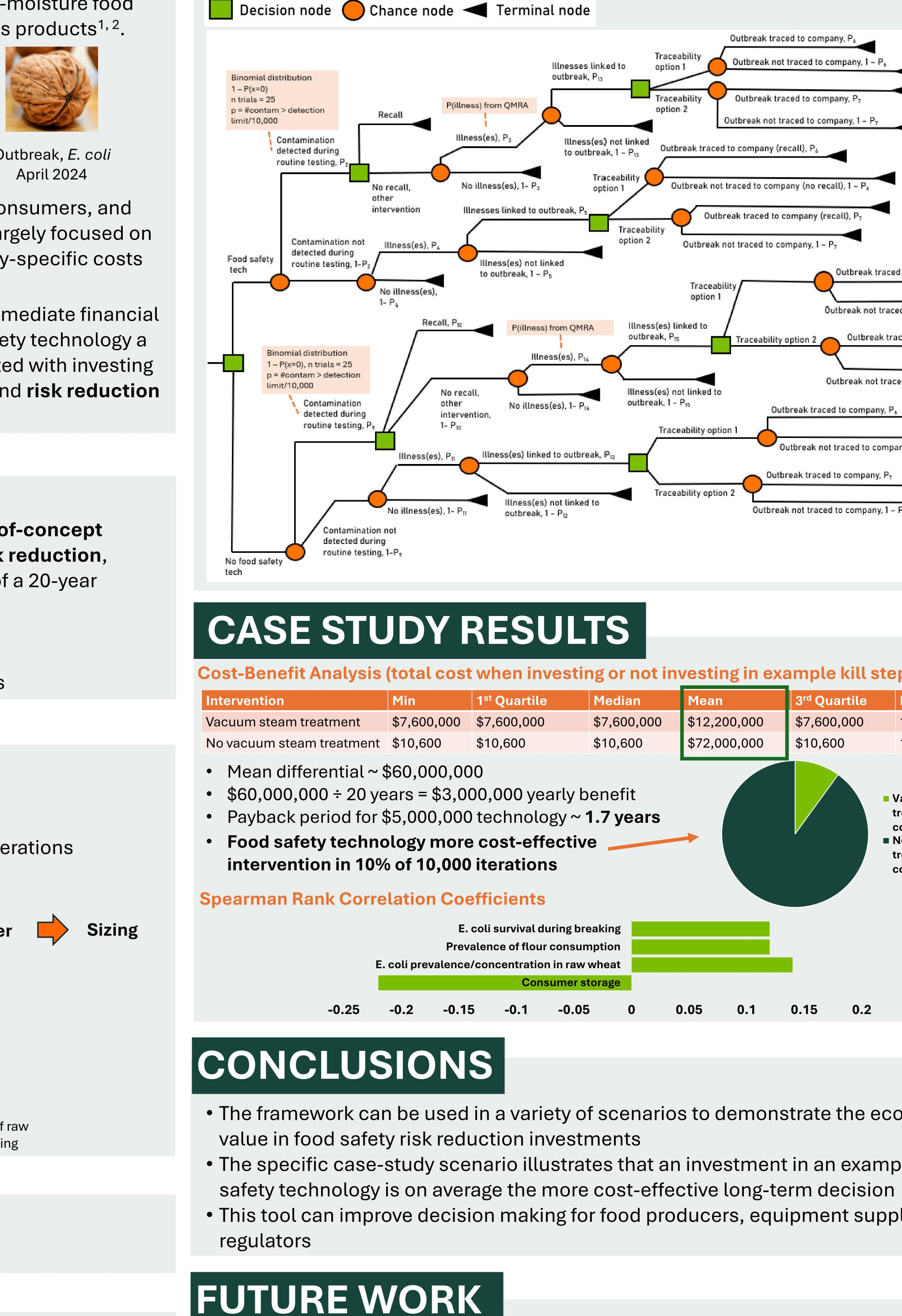
### INTRODUCTION

Foodborne pathogens are an ongoing concern for low-moisture food



June 2024





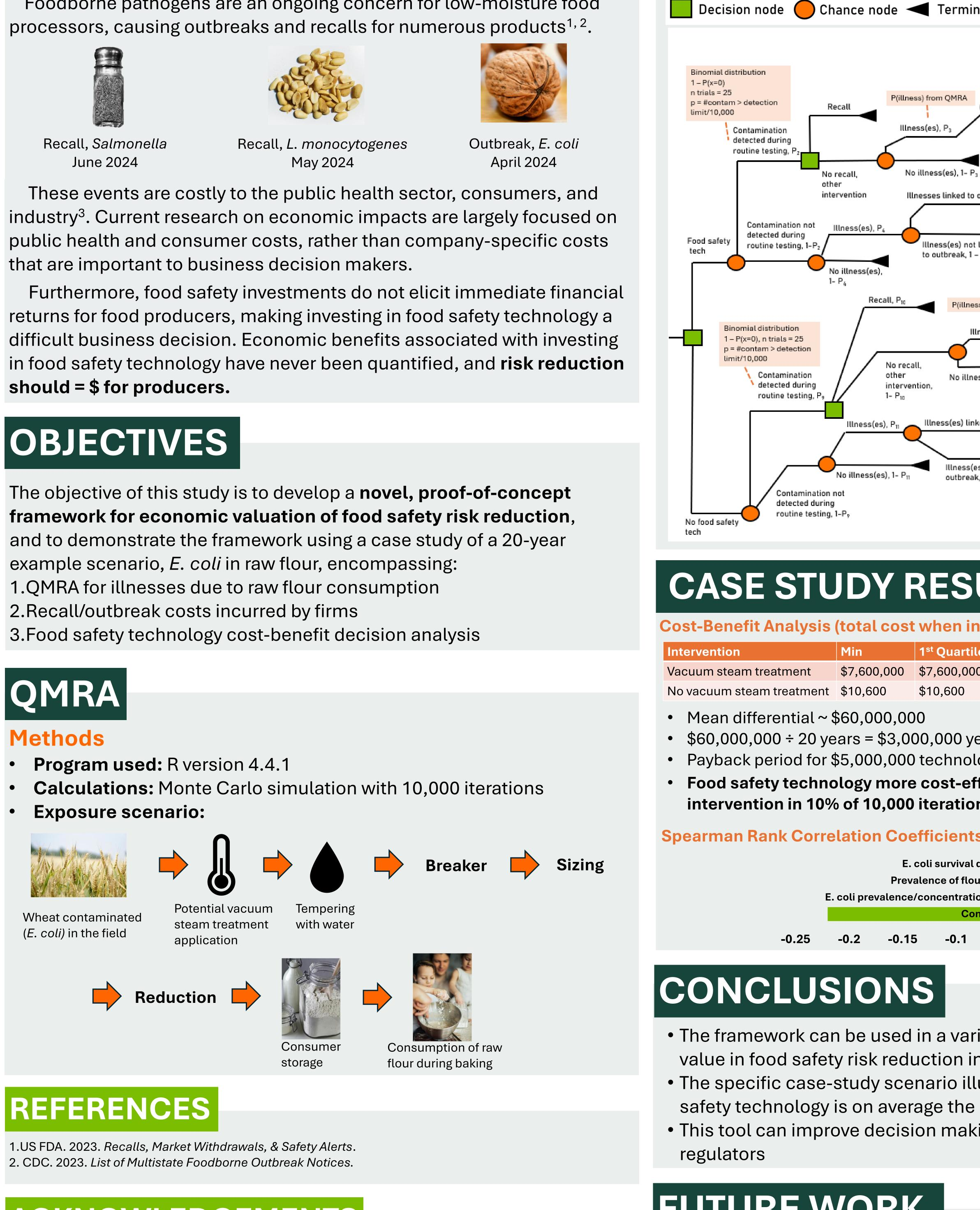
May 2024

that are important to business decision makers.

should = \$ for producers.

example scenario, *E. coli* in raw flour, encompassing: 1.QMRA for illnesses due to raw flour consumption 2.Recall/outbreak costs incurred by firms

- **Program used:** R version 4.4.1
- **Exposure scenario:**

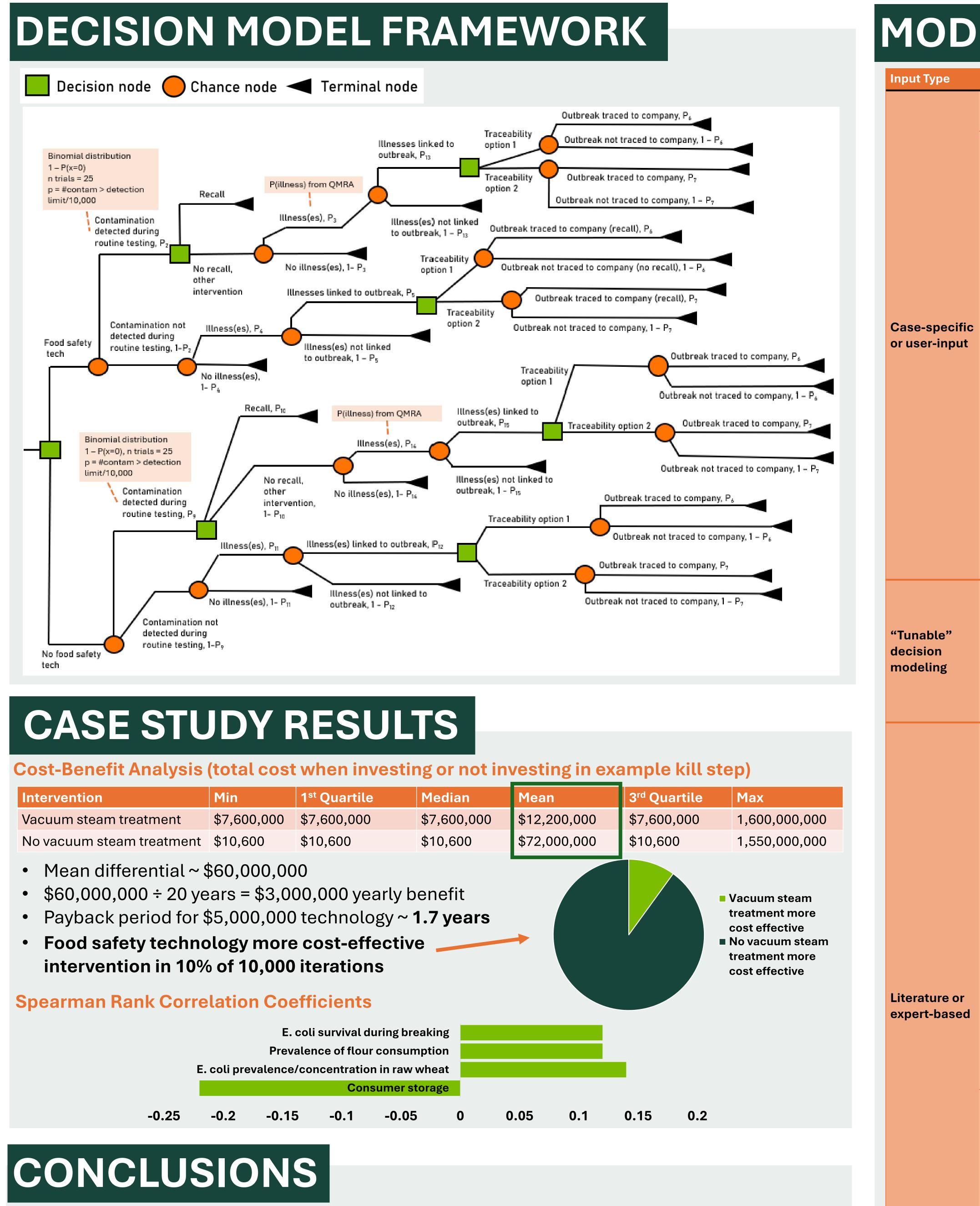


1.US FDA. 2023. Recalls, Market Withdrawals, & Safety Alerts. 2. CDC. 2023. List of Multistate Foodborne Outbreak Notices

### ACKNOWLEDGEMENTS

This work is supported by the Agriculture and Food Research Initiative, Sustainable Agricultural Systems Program grant no. 2020-68012-31822 from the USDA National Institute of Food and Agriculture.

### Carly Gomez<sup>1</sup>, Jade Mitchell<sup>1</sup>, Felicia Wu<sup>2</sup>, Robert Scharff<sup>3</sup>, and Bradley P. Marks<sup>1</sup>



- Verify framework with other, higher-value products
- Package tool for use by food safety decision makers
- Develop and test a user manual
- Account for other food safety technologies



## Department of Biosystems and Agricultural Engineering **MICHIGAN STATE UNIVERSITY**

<sup>1</sup>Department of Biosystems and Agricultural Engineering, Michigan State University, East Lansing MI, 48824 <sup>2</sup>Department of Food Science and Human Nutrition, Michigan State University, East Lansing MI, 48824 <sup>3</sup>Department of Human Sciences, The Ohio State University, Columbus OH, 43210

- The framework can be used in a variety of scenarios to demonstrate the economic
- The specific case-study scenario illustrates that an investment in an example flour
- This tool can improve decision making for food producers, equipment suppliers, and



Email: gomezca2@msu.edu



# MODEL INPUTS

Application	Input	Unit	Distribution
OMPA	Flour milled per day	lb	Static
QMRA	Proportion flour milled used for consumer baking	-	Static
Decision model	Amount product recalled	lb	Static
	Capital cost, food safety tech	\$	Static
	Training cost, food safety tech	\$	Static
	Sanitation cost, food safety tech	\$	Static
	Utilities cost, food safety tech	\$	Static
	Consumables cost, food safety tech	\$	Static
	Retail value, recalled product	\$/lb	Uniform
	Percent profit, recalled product	%	Uniform
	Amount product restocked	lb	Uniform
	Number stores selling product		Static
	Sales pre-recall	lb/year	Static
	Sales pre-recall, unrecalled product	lb/year	Static
	Capital cost, traceability system	\$	Static
	Utilities cost, traceability system	\$/year	Static
	Consumables cost, traceability system	\$/year	Static
	Probability outbreak traced, traceability systems	-	Static
	Prevalence recall insurance	-	Static
	Plant downtime, recall	days	Uniform
	Plant downtime, no recall, other intervention	days	Uniform
	Utilities cost, no recall, other intervention	\$/year	Static
	Consumables cost, no recall, other intervention	\$/year	Static
	Detection limit, product testing	log CFU/g	Static
Decision model	Product restocking spillover rate	%	Uniform
	Product holding rate	%	Uniform
	Sales decrease post-recall	%	Uniform
	Sales decrease post-recall, unrecalled product	%	Uniform
	No illness recall factor	-	Uniform
	Probability illness linked to outbreak	-	Static
	Probability test detects contamination <i>E. coli</i> prevalence, raw wheat	- log CFU/g	Binomial Beta
	<i>E. coli</i> concentration, raw wheat	log CFU/g	Uniform
	<i>E. coli</i> D-value, vacuum steam treatment 65°	min	Normal
	Duration vacuum steam treatment 65°	min	Static
	<i>E. coli</i> survival, water tempering	log CFU/g	Gamma
	<i>E. coli</i> survival, breaking	Transfer rate	Lognormal
	<i>E. coli</i> transfer, breaking, uncontaminated wheat	Transfer rate	Lognormal
	<i>E. coli</i> survival, sizing, contaminated wheat	Transfer rate	Lognormal
	<i>E. coli</i> transfer, sizing, uncontaminated wheat	Transfer rate	Lognormal
	<i>E. coli</i> survival, reduction, contaminated wheat	Transfer rate	Lognormal
	<i>E. coli</i> transfer, reduction, uncontaminated wheat	Transfer rate	Lognormal
	Consumer storage	days	Exponential
	<i>E. coli</i> survival, consumer storage, Weibull δ	-	Uniform
	<i>E. coli</i> survival, consumer storage, Weibull β	-	Uniform
	Beta-Poisson dose-response α	-	Static
	Beta-Poisson dose-response N50	-	Static
	Flour per baking recipe	g	Uniform
	Raw flour consumed	g	Uniform
Decision model	Product destroy fee	\$/lb	Static
	Product restocking fee	\$/store	Uniform
	Product holding fee	\$/lb	Static
	Litigation cost	\$	Triangle
	Crisis management cost	\$	Uniform
	Post-recall decreased sales duration	days	Uniform
	Post-recall decreased sales duration, unrecalled	days	Uniform
	product		
	Recall insurance coverage	\$	Uniform
	Recall insurance premium	\$/year	Uniform

### **CONTACT ME**



National Institute of Food and Agriculture **U.S. DEPARTMENT OF AGRICULTURE**